

Journal of Women Health Care and Issues

Hanan Elzeblawy Hassan *

Open Access

Review Article

Effect of Body Mass Index on Urinary Incontinence Among Menopausal Women

Samar Shaban Abdelazim Mohamed 1, Amel Ahmed Hassan Omran 2, Elham Abozied Ramadan 2, Hanan Elzeblawy Hassan 1*

- ¹ Maternal and Newborn Health Nursing, Faculty of Nursing, Beni-Suef University, Egypt
- ² Obstetrics Gynecological Nursing, Faculty of Nursing Benha University
- *Corresponding Author: Hanan Elzeblawy Hassan, Maternal and Newborn Health Nursing, Faculty of Nursing, Beni-Suef University, Egypt.

Received date: January 12, 2024; Accepted date: March 15, 2024; Published date: March 25, 2024

Citation: Abdelazim Mohamed AS, Hassan Omran AA, Elham A. Ramadan, Hanan E. Hassan, (2024), Effect of Body Mass Index on Urinary Incontinence Among Menopausal Women, J. Women Health Care and Issues, 7(3); **DOI:10.31579/2642-9756/195**

Copyright: © 2024, Hanan Elzeblawy Hassan. This is an open access article distributed under the Creative Commons Attribution License, which permits unrestricted use, distribution, and reproduction in any medium, provided the original work is properly cited.

Abstract

Background: World Health Organization (WHO) mentioned that around 200 million people worldwide experience urinary incontinence. Aim of the study: The study was conducted to assess level of obesity and its relation with urinary incontinence among elderly women. Design: A descriptive study design was utilized in this study. Sample: A purposive sample was selected and this study was performed on 100 Menopausal women diagnosed with stress urinary incontinence. Setting: gynecological and urological outpatient clinics Beni-Suef university hospital. Tools: Data was collected using a structure interviewing questionnaire schedule. Results: About two-thirds (72%) of the studied women were obese while one-quarter (24%) of them was overweight. Around one-third (32%) of the studied women began to suffer from stress urinary incontinence from 3-4 years. As well as, more than a half (52%) of them suffered from daily stress urinary incontinence. Conclusion: A statistical significant association between BMI and frequency of urinary incontinence among the studied sample was found. Recommendations: Application of an education program regarding healthful nutrition and optimal body weight to avoid urinary incontinence among elderly women

Keywords: body mass index; urinary incontinence

Introduction

Urinary incontinence is a major global health problem. The prevalence of UI increases with age, though the prevalence rate in women between 15 and 64 is from 10% to 30% and only a quarter of all women with this problem seek help. It is estimated that 20% to 40% of the elder women present involuntary loss of urine [1-8]. Also, World Health Organization (WHO) mentioned that around 200 million people worldwide experience urinary incontinence [9].

Menopause is divided into three periods as premenopausal, perimenopausal, and post-menopausal. **Premenopausal period:** Covers the 2-6-year period before menopause. In this period ovaries gradually lose their power of function. The order of menstrual cycle is lost and the chance of fertility decreases. Irregular cycles can take a few months or a few years [10-17].

Perimenopausal period: Covers menopause and the first year after menopause. In this period, the decrease of estrogen results in cycle disorders, vasomotor changes and mental disorders. **Postmenopausal period:** Covers the period from menopause until old age, which is approximately 6-8 years after menopause. As a result of the decrease of ovarian hormones, old agerelated organic diseases such as vaginal atrophy, osteoporosis,

cardiovascular disorders and skin problems are seen. Vulva, vagina, urethra and bladder contain estrogen receptors [18-25].

The decrease of estrogen effects results in distinct dysfunctions in the urogenital system. After the menopause, the lower part of urethra contracts and loses its flexibility. In this period, urethral syndrome associated with findings of burning sensation during urination, difficulty in holding urine, interrupted urinating and nocturia is seen [26-30].

As a result of estrogen deficiency, vagina is unable to collect sufficient glycogen in the epithelium cells and the acid reaction of vagina regresses, which causes the development of an alkali environment in vagina. This condition forms a basis for infections. Cervix shrinks with the decrease of estrogen and mucus secretion reduces, which results in the increase of vaginal dryness. Majority of women in the postmenopausal period face vaginal dryness. They may also complain about dyspareunia because vagina loses its elasticity [31-34]. During the menopausal period, estrogen deficiency results in losing the tonus of pelvic floor. Weakness in pelvic floor increases the complaint of stress urinary incontinence (SUI). It is one of the most prevalent bladder control problems encountered during the menopausal

period; however, it does not typically worsen due to menopause [35]. Also, during the menopausal period, bladder dysfunctions develop with increasing age, which results in the decrease of bladder capacity and urinating speed and the increase of urinating time. Depending on the decrease in estrogen level; the decrease of the tonus of sphincters, impairment of the closing capacity of urethral lumen, decrease of urethra length and hypermobility in case of stress are seen [26].

Urodynamic changes associated with age include smaller voided volume, increased residual volume, smaller bladder capacity, and increased involuntary detrusor contractions. Among older women, large cystoceles may also contribute to elevated post- void residual urine. Incomplete bladder emptying from all causes can reduce functional bladder capacity, and thereby contribute to the urinary frequency and nocturia common in older people [36]. Elder people may have a combination of detrusor over activity on filling and poor contractility during voiding, a condition termed detrusor hyperactivity with impaired contractility (DHIC). In such cases, the bladder contraction does not empty. The bladder fully, leaving a large post-void residual (which otherwise is not explained by bladder outlet obstruction). Symptoms include leakage with urgency, leakage with increases in abdominal pressure, dribbling, frequency, and nocturnal similar to other LUT conditions such as stress UI and obstruction, for which DHIC easily can be mistaken people [36-38].

Aim of the study

To assess level of obesity and its relation with urinary incontinence among elderly women through:

- Assess level of obesity and body mass index for menopausal women who suffering from urinary incontinence
- 2. Is there relationship between elderly menopausal women's obesity frequency of urinary incontinence?

Research questions

- 1. What about the level of obesity and body mass index among elderly women suffering from urinary incontinence?
- What about signs and symptoms and severity urinary continence among elderly women.
- 3. Is there relationship between elderly menopausal women's obesity frequency of urinary incontinence?

Subject and methods

Study Setting and Sampling:

A Purposive sample was used from the above mentioned setting. Total sample was 100 women.

Tool of data collection:

A structured interviewing questionnaire sheet was developed by the researcher in the Arabic language based on a review of recent literatures, under guidance of supervisors. It was consist of two parts:

The first part: included personal characteristics data of the study women such as (age, height, weight, body mass index "BMI" education level, occupation, residence, marital status).

Second part: urinary incontinence history included duration of illness, frequency, amount of leakage of urine, timing (day and night), and predisposing factors as coughing, sneezing, laughing, using sanitary towels for urine leakage, frequency of change the towels.

Administrative Design:

An official written approval letter for data collection to conduct this study clarifying the purpose of the study was obtained from dean of faculty of nursing, Benha University to the director of Beni-Suef university hospital.

Statistical Design:

The collected data was revised, coded, tabulated and introduced to a computer using statistical package for social sciences (IBM SPSS .25.0). Data was presented and suitable analysis was done according to the type of data obtained for each parameter.

Results

Table (1): Illustrates the mean and standard deviation of studied sample according to their age, weight, height and Body Mass Index. It reveals that the minimum age of the studied women was 50 years old and the maximum age was 66 years old. Moreover, the minimum weight of the studied women was 55 kg and the maximum one was 120 kg. However, the minimum height of the studied women was 150 cm and the maximum one was 167 cm. In addition, the minimum body mass index of the studied women was 21.76 and the maximum one was 45.17.

Figure (1): Portrays the distribution of studied sample according to their obesity level; It revealed that about two-thirds (72%) of the studied women were obese while one-quarter (24%) of them was overweight.

Figure (2): Indicates that around one-third (32%) of the studied women began to suffer from stress urinary incontinence from 3-4 years. As well as, more than a half (52%) of them suffered from daily stress urinary incontinence. In addition, the majority (97%) of them did not lose urine during sleep. Regarding the amount of urine leakage per once, the same figure illustrates that 38% lost splashes amount of urine, while 27% lost large amount of urine per once.

Figure (3): Demonstrated the distribution of studied sample according to the severity of urinary incontinence. It reveals that 75% among the studied women has severe urinary incontinence, 13% of them have mild level, and 12% of them have moderate level.

Table (2): Demonstrates the relationship between body mass index and frequency of urinary incontinence. It reveals that there was statistical significant association between BMI and frequency of urinary incontinence among the studied sample (p<0.05).

	Minimum	Maximum	Mean	Std. Deviation	
Age (in years)	50	66	54.23	2.87	
Weight	55.0	120.0	82.680	11.8815	
Height	150.0	167.0	160.420	2.8610	
BMI	21.76	45.17	32.1224	4.47973	

Table 1: Mean and standard deviation of studied sample according to age, weight, height and Body Mass Index

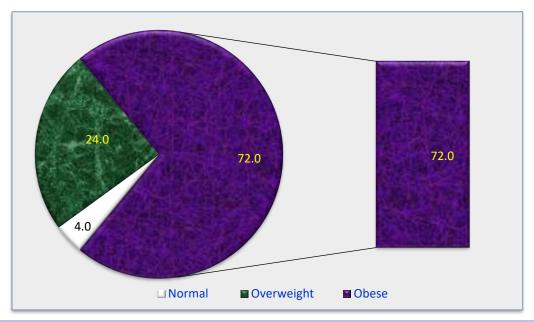


Figure 1: Distribution of studied sample according to their obesity level (n=100)

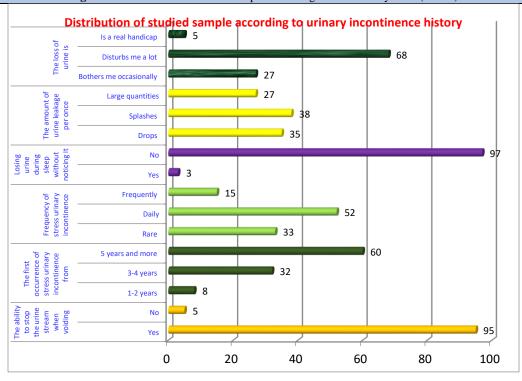


Figure 2: Distribution of studied sample according to urinary incontinence history (n=100)

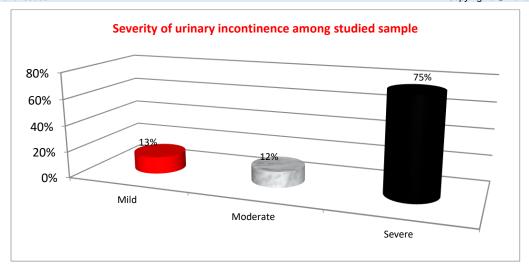


Figure 3: Distribution of studied sample according to the severity of urinary incontinence (n=100)

	Body mass index								
Frequency of urinary incontinence	Normal		Overweight		Obese		X^2	e volue	
	No	%	No	%	No	%	Λ-	p-value	
About once a week or less often	4	100.0	6	25.0	10	13.8	19.75	0.003*	
Two or three times a week	0	0.0	8	33.3	22	30.6			
About once a day	0	0.0	2	8.4	3	4.2			
Several times a day	0	0.0	8	33.3	37	51.4			

^{*}significant at $p \le 0.05$

Table 2: Relationship between body mass index and frequency of urinary incontinence (n=100)

Discussion:

Elder women refer to women age 50 and older. Ageing women refers to the same chronological group but emphasizes that ageing is a process that occurs at very different rates among various individuals and groups. Privileged women may remain free of the health concerns that often accompany ageing until well into their 70s and 80s. Others who endure a lifetime of poverty, malnutrition and heavy labour may be chronologically young but functionally "old" at age 40 (WHO, 2007). The more traditional Africans definitions of an elderly person correlate with chronological age of 50 to 65 years, depending on the setting, the region and the country [39].

Regarding correlation between Body Mass Index and the frequency of urinary incontinence, the current study demonstrated that there was statistical difference in the frequency of urinary incontinence in relation to Body Mass Index among the studied women after practicing deep breathing and kegel exercises. This was agreed with Jayachandran(2019) who assessed the Prevalence of Stress, Urge, and Mixed Urinary Incontinence in Women and mentioned that body mass index has been associated with urinary incontinence as the greatest number of women in the overweight and obese categories had stress urinary incontinence [40]. This result disagreed with Nygaard C et al (2019) who assessed the Impact of menopausal status on the outcome of pelvic floor physiotherapy in women with urinary incontinence and found no statistically significant association between BMI frequency of urinary incontinence [41]. From the researcher point of view, higher Body Mass Index causes increased pressure on the abdomen with strenuous activity, accounting for increased occurrence of Stress Urinary Incontinence in obese women. The excess weight weakens the pelvic floor muscles that support the bladder and urethra, causing urine to leak. Women with higher Body Mass Indices tend to have a higher incidence of comorbidities such as diabetes and high blood pressure, which might also play a contributing role in prevalence of urinary incontinence.

Conclusion:

A statistical significant association between BMI and frequency of urinary incontinence among the studied sample was found.

Recommendations:

Application of an education program regarding healthful nutrition and optimal body weight to avoid urinary incontinence among elderly women

References:

- Vyas R, Hande D, Nishad P, Barot H. (2018). Effects of pelvic floor muscle training vs an assisted pelvic floor muscle training among rural perimenopausal women with urinary incontinence: A comparative study. International Journal of Yoga, Physiotherapy and Physical Education; 3(1):121-124.
- Hassan H., Mohamed M., Saleh A., Mohamed A. (2023). Beni-Suef Elderly Hemodialysis Units: Nurses' knowledge and Preventive Measures Practices. *American Journal of Public Health Research*, 11(4): 67-73.
- Mohamed S., Hassan H., Omran A., Ramadan E. (2024). Elderly Women Urinary Incontinence: Impact of Nurse-Based Kegel and Deep Breathing Exercise Intervention. ESP International Journal of Advancements in Science & Technology,2(1):45-51.

^{**}highly significant at p≤0.01

- 4. Hassan H., Badr Elden S., Hamdi S., Aboudonya M. (2021). Control Poly-Pharmacy: Elderly Patients' Practices. *American Journal of Pharmacological Sciences*,9(2): 56-62.
- Ibrahim E., Mahmod A., Elmaghwry A., Hassan H. (2024). Compassionate Care Delivery: Elderlies' Perception. *Research in Psychology and Behavioral Sciences*, 9(1): 24-32.
- Omran A., Hassan H., Ramadan E., Mohamed S. (2024). Effect
 of Practicing Deep Breathing and Kegel Exercises on
 Menopausal Urinary Incontinence at Beni-Suef. *Public Health*Open Access, 8(1): 1-10.
- Ghanem S., Mohammed A., Mohammed S., Hassan H. (2024).
 Relationship between Nurses' Practices Regarding Fall Prevention among Elderly Women and their personal Characteristics. *Journal of Orthopaedic Science and Research*, 5(1):1-7.
- 8. Hassan H. (2020). Evidence-Based Practice in Midwifery and Maternity Nursing for Excellent Quality of Care Outcomes. *American Journal of Nursing Research*, 8(6): 606-607.
- Rocha, F, Carvalho, J, Natal, RJ et al. (2018). Evaluation of the pelvic floor muscles training in older women with urinary incontinence: a systematic review. *Porto Biomedical Journal*, 3(2): 3.5.
- Ayten DİNÇ. (2019). Menopause and Urinary Incontinence. ST. Kliment Ohridski University Press Sofia.
- Hassan H., Abozed A., Mohamed A., Ibrahim E. (2021).
 Compassionate Care Delivery for Elderly Patients: Nurses' Perception. American Journal of Applied Psychology, 9(1): 22-35.
- Aboudonya M., Badr Elden S., Hassan H., Hafez S. (2020). Knowledge And Practices Used By Old Age Patients To Control Polypharmacy. *Nile journal for geriatric and gerontology*, 5(1): 80-91.
- 13. Mohamed S., Omran A., Ramadan E., Hassan H. (2024). Effect of Kegal and Breathing Exercise adherence on Obstetrical History of Elderly Women with Urinary Incontinence. Journal of Women Health Care and Issues, 7(2): 1-8.
- Hassan H., Ghanem S., Mohammed A., Mohammed S. (2024).
 Nurses' Knowledge and Practices about Fall Prevention among Elderly Women: Impact of Socio-demographic Characteristics.
 Journal of Women Health Care and Issues,7(1):1-7.
- Ahmed M., Hassan H., Mohamed A., Saleh A. (2024).
 Knowledge and Practice of Nurses toward Preventive Measures of Elderly Patients with Viral Hepatitis B and C in the Dialysis Unit. Nile journal for geriatric and gerontology. 7(1): 70-92.
- Mohamed M., Saleh A., Mohamed A., Hassan H. (2023).
 Hemodialysis Nursing Staffs' General Knowledge Regarding Elderly and Dialysis. *Psychology and Mental Health Care*, 7(5): 1-8.
- 17. Hassan H. (2019). The Impact of Evidence-Based Nursing as The Foundation for Professional Maternity Nursing Practices. *Open Access Journal of Reproductive System and Sexual Disorder*,2(2): 195-197.
- 18. Wang LI, Ying LI. (2019). Effect of pelvic floor muscle training on the pelvic floor muscle tonus. *Journal of Chinese Clinical Medicine*, 4(8): 435-438.

- Hassan H., Mohamed A., Saleh A., Mohamed M. (2023). Viral Hepatitis B&C in Hemodialysis Units: Preventive Practices toward Machine, Equipment, Environment and Waste Management. Psychology and Mental Health Care, 5(6): 1-9.
- Mohamed M., Saleh A., Mohamed A., Hassan H. Viral Hepatitis B&C in Dialysis Units: Nurses' Preventive Practices. World Journal of Preventive Medicine, 2023; 11(1): 10-15. doi: 10.12691/jpm-11-1-2.
- Hassan H., Mohammed S., Mohammed A., Ghanem S. (2024).
 Study Nurses' Knowledge about Fall Prevention among Elderly Women. *Journal of Orthopaedic Science and Research*, 5(1): 1-13
- Hassan H., Mohamed S., Ramadan E., Omran A. (2023). Urinary Incontinence among Menopausal Northern Upper Egyptian Women Impact of Deep Kegel and Breathing Exercises. *New Medical Innovations and Research*, 4(9): 1-12.
- Saleh A., Mohamed A., Mohamed M., Hassan H. (2023). Nurses' Knowledge regarding Preventive Measures for Viral Hepatitis B&C in Dialysis Unit. *American Journal of Epidemiology and Infectious Disease*, 11(1): 18-24.
- 24. Hassan H., Badr-Elden S., Hamdi S., Aboudonya M. (2021). Control Poly-Pharmacy: Elderly Patients' Perception. *American Journal of Medical Sciences and Medicine*, 9(3): 82-88.
- Hassan H., Abozed A., Elmghwry A., Ibrahim E. (2021).
 Compassionate Care: Correlation and Predictors of Nurses' and Patients' Opinions. American Journal of Public Health Research, 9(5): 234-243.
- 26. Demir S and Beji N.K. (2019). Üriner İnkontinanslı Kadınlarda Yaşam Kalitesi ve Sağlık Arama Davranışları. *Florence Nightingale Hemşirelik Dergisi*. 23(1): 23-31.
- Hassan H., Saleh A., Mohamed A., Mohamed M. (2023).
 Hemodialysis Nursing Staffs' Knowledge Regarding Practices toward Viral Hepatitis B & C in Dialysis Unit. American Journal of Nursing Research, 11(3):110-117.
- Ghanim S., Mohamed S., Mohamed A., Hassan H. (2024).
 Nurses' Knowledge and Practice for Reducing Falls among Older Adult Women. *Nile journal for geriatric and gerontology*, 7(1): 104-126.
- Hassan H., Badr Elden S., Hamdi S., Aboudonya M. (2021).
 Poly- Pharmacy among Elderly Patients: Perception and Practices. *Journal of Nursing and Community Medicine*, 1(1): 1-6.
- Mohamed S., Hassan H, Omran A., Ramadan E. (2024). Effect of Urinary Incontinence on Women's Physical Condition. *Journal of Community Medicine and Public Health Reports*, 5(2): 1-5.
- Waetjen, L. E., Ye, J., Feng, W. Y., Johnson, W. O., Greendale, G. A. et al. (2019). Study of Women's Health Across the Nation (SWAN). Association between menopausal transition stages and developing urinary incontinence. *Obstetrics and Gynecology*, 114(5), 989–998.
- 32. Mohamed A., Mohamed M., Saleh A., Hassan H. (2023). Viral Hepatitis B&C in Elderly Hemodialysis Unit: Nurses' Related Preventive Practices. *World Journal of Preventive Medicine*, 11 (1): 10-15.

- 33. Saleh A., Mohamed M., Mohamed A., Hassan H. (2023). Viral Hepatitis B&C in Elderly Hemodialysis Unit: Nurses' Related Knowledge. *Psychology and Mental Health Care*, 7(6): 1-8.
- 34. Hassan H., Ghanem S., Mohammed S., Mohammed A. (2024). Study Nurses' Practices Regarding Fall Prevention among Elderly Women. *Clinics in Nursing*, 3(1): 1-11.
- Farrell, E. (2017). Genitourinary Syndrome of Menopause.
 Australian Family Physician, 46(7): 481-484.
- Marta Kopaoska, Silvia Torices, Joanna Czech, Wiktoria Koziara, Michal Toborekmand Łukasz Dobrek. (2020). Urinary incontinence in women: biofeedback as an innovative treatment method. *Therapeutic Advances in Urology*, 123(34): 123-150.
- 37. Hassan H. (2020). Kegels Exercises: A crucial issue during woman's lifespan. *American Research Journal of Public Health*, 3(1):1-5.

- Mohamed S., Omran A., Hassan H., Abo zied E. (2023).
 Effect of Deep Breathing and Kegel Exercises on Stress Urinary Incontinence among Elderly Women. *Benha Journal of Applied Sciences*, 8 (4): 81-89.
- 39. WHO (2013): WHO Definition of An Older or Elderly Person.
- Jayachandran, Ch (2019): Prevalence of Stress, Urge, and Mixed Urinary Incontinence in Women". Master's Theses and Doctoral Dissertations. Paper 228.
- 41. Nygaard, C C & Betschart, C & Hafez, A et al. (2019). Impact of menopausal status on the outcome of pelvic floor physiotherapy in women with urinary incontinence. *International Urogynecol Journal*, 12(5): 123-114.



This work is licensed under Creative Commons Attribution 4.0 License

To Submit Your Article Click Here:

Submit Manuscript

DOI: 10.31579/2642-9756/195

Ready to submit your research? Choose Auctores and benefit from:

- fast, convenient online submission
- > rigorous peer review by experienced research in your field
- > rapid publication on acceptance
- > authors retain copyrights
- > unique DOI for all articles
- > immediate, unrestricted online access

At Auctores, research is always in progress.

 $\underline{Learn\ more\ \underline{https://www.auctoresonline.org/journals/women-health-care-and-\underline{issues}}$